

International Research Journal of Gastroenterology and Hepatology

Volume 8, Issue 1, Page 9-18, 2025; Article no.IRJGH.128506

Evaluation of the Pharmacological Properties of *Dichrostachys cinerea* Hydroalcoholic Extract on the Contractility of Taenia Coli Isolated from Guinea Pigs

Reine Raïssa Rolande Aworet Samseny ^{a*}, Ericka Lorleil Mayindza Ekaghba ^a and Line Edwige Mengome ^a

^a Pharmacopea and Traditional Medicine Institute, National Center of Technological and Scientific Research, BP 1156 Libreville, Gabon.

Authors' contributions

This work was carried out in collaboration among all authors. Authors RRRAS and LEM carried out the experimental studies and drafted the manuscript. Author RRRAS played a role in the wrote and edited of the manuscript. Author LEM involved in coordination of study. All authors read and approved the final manuscript.

Article Information

DOI: https://doi.org/10.9734/irjgh/2025/v8i1108

Open Peer Review History:

This journal follows the Advanced Open Peer Review policy. Identity of the Reviewers, Editor(s) and additional Reviewers, peer review comments, different versions of the manuscript, comments of the editors, etc are available here: https://www.sdiarticle5.com/review-history/128506

> Received: 18/10/2024 Accepted: 22/12/2024 Published: 16/01/2025

Original Research Article

*Corresponding author: E-mail: awsams@yahoo.fr;

Cite as: Samseny, Reine Raïssa Rolande Aworet, Ericka Lorleil Mayindza Ekaghba, and Line Edwige Mengome. 2025. "Evaluation of the Pharmacological Properties of Dichrostachys Cinerea Hydroalcoholic Extract on the Contractility of Taenia Coli Isolated from Guinea Pigs". International Research Journal of Gastroenterology and Hepatology 8 (1):9-18. https://doi.org/10.9734/irjgh/2025/v8i1108.

ABSTRACT

Aims: *Dichrostachys cinerea* is a plant use for his several properties, including the treatment of abscesses, eczema, gonorrhea, rheumatism, gingivitis, dental caries, epilepsy, as diuretic and laxative; against otitis, umbilical hernia, malaria in children. No study shows the laxative effect of this plant.

Study Design: The objective of this work is to highlight the laxative properties of *Dichrostachys cinerea* by studying its effect on *taenia coli* isolated from *guinea pigs*.

Place and Duration of Study: Pharmacology department of the Institute of Pharmacopoeia and Traditional Medicine of Libreville in Gabon, between January 2022 and October 2022.

Methodology: Pharmacological properties of *Dichrostachys cinerea* hydro alcoholic extract (Edici) was investigated on preparation of *taenia coli* isolated from guinea pig (PTGP) fragments of which were kept in an isolated organ tank containing a physiological solution of the Mac Ewen type. Normal contractile activity is recorded using a rikadenki type graphic recorder and increasing doses of our extract is administered into the medium.

Results: The analysis of our extract by a specific β receptor antagonist, propranolol, is used. We observe that the addition of propranolol (10⁻⁵ M) to PTGP does not result in the suppression of contractions by Edici. We go from a contraction percentage of 13.33% when adding dose E₃ to 40% for dose E₄. Then, the effect of phentolamine, an α -adrenergic blocker, followed by the addition of increasing doses of Edici is observed on smooth muscle. The extract causes an increase in basic tone with contraction amplitude. We go from an increase of 29.5% for the concentration of E₁ to 75% when adding the E₃ dose. The addition of promethazine to our PTGP leads to a significant reduction in it.

Conclusion: Our extract causes an increase in the rhythmic contraction of *taenia coli* isolated from *guinea pigs*, which justifies its use against constipation.

Keywords: Dichrostachys cinerea; laxative; medicinal plant; taenia coli.

1. INTRODUCTION

The use of plants for relief has always been a human practice. Today this practice is still relevant in our developing countries. This socalled traditional medicine is recognized by international institutions. This is why the WHO has a department in charge of this type of medication (WHA76(20) 2023). Several bioactive molecules isolated from plants are used in the composition of many drugs. This is the case of Artemisia annua, a plant used in China for more than two thousand years and which is today one of the essential ingredients in the development of treatments against malaria (Chekem and Wierucki. 2007). This plant is now included on the WHO list of essential medicines. Other African plants are also experiencing renewed interest, such as the African Plum and Sutherlandia frutescens (Rubegeta et al. 2023). which only grows in South Africa and is used as an adjuvant in AIDS treatments. It is therefore important that modern and traditional medicine collaborate together to enable the validation and improvement of traditional remedies and complement each other to advance research (Abdulhamid et al. 2023). Our study focuses on Dichrostachys cinerea, from the Leguminoseae

family. It is a shrub that can reach up to eight meters high, with branches ending in thorns. The leaves are bipinnate, each pinnate bearing a gland. The 2.5 cm long pendulous flowers are composed of a yellow hermaphrodite upper part and a sterile lower part ranging from mauve to pink. The fruits are twisted, indehiscent pods, with an original decorative effect. This species, quite variable in its appearance, is found in a wide area from Africa to Australia. Like many legumes, this species is resistant to drought, plus it tolerates sea air well. It is commonly called Mimosa bell and in Gabon: Mbara y'orové, Mbar'iyala (Mpongwé); Mbara y'orové (Nkomi, orungu); ngamba (Eshira, Bavarama, Bapunu) (Walker and Sillans. 1995). The roots are used as diuretics, antivenoms, astringents, against rheumatism and kidney disorders (The Wealth of India 1952), gonorrhea, abscesses, orchitis, leprosy, childhood cough and dysentery; as for the leaves, they are used for the treatment of abscesses, eczema, gonorrhea, rheumatism, gingivitis, dental caries, but also measles (Mazimba et al. 2022). The barks are tenifuges and antivenoms, and are used against dysentery, asthma and as a bactericide. The fruits are used against otitis, umbilical hernia, malaria in children (Dalziel 1937). The bark is used to treat dysentery. The roots are used against leprosy. syphilis, coughs, as an anthelmintic, purgative and strong diuretic; the leaves are used for epilepsy, as a diuretic, laxative and have good anti-ulcer activity (Aisha Hussein et al. 2009 Agyare et al. 2013). Many properties of this plant have been highlighted through various works. (Aworet Samseny et al. 2011) showed that the hydroalcoholic extract of this plant relaxed the trachea artery isolated from guinea pigs and (Irié et al. 2011) determined its mechanism of action on relaxation of the trachea. (Kudi and Myint 1999) indicate that decocting the aerial parts of the plant would induce a significant drop in the level of CD₄ lymphocytes. The plant also has anti-inflammatory properties (Aworet Samseny et al. 2014). The literature mentions this plant as a laxative but no work highlights the laxative this plant (Lavanya properties of and Ambikapathv 2016. Subramaniam and Jaganathan 2021). The objective of this work is to evaluate the laxative effect of this plant by studying its effect on the PTGP.

2. MATERIALS AND METHODS

2.1 Chemicals and Apparatus

Propranolol (Prolabo), Phentolamine (Sigma), Promethazine (Acros Organics).

2.2 Plant Material

The bark of *Dichrostachys cinerea* were collected at Essassa (December 2019, rain season) in Ntoum, Gabon. Plant materiel were authenticated by a botanist of Gabon National Herbarium (IPHAMETRA/CENAREST). Voucher specimen were deposed in this department (H.P Bouroubou 387, M.S.M Sosef n°: 894, M.SM 1097).

2.3 Preparation of *Dichrostachys cinerea* Methanolic Extract

The barks of *Dichrostachys cinerea*, dried at room temperature $(27 \pm 2 \circ C)$, were powdered. The bark powder (100 g) stays in petroleum ether for 24 hours at room temperature $(27 \pm 2 \circ C)$. The residue is dried and taken up in 500 ml of methanol with magnetic stirring for 24 hours. The mixture is filtered and the filtrate is concentrated in a Rotavapor to dryness at a temperature of 45 ° C. This marc obtained is then kept in dry, clean and sterile bottles.

2.4 Phytochemical Screening

Phytochemical study of the methanolic extract was performed, using described classical procedures (Harborne 1973, Konan et al. 2008). Chemical groups characterized were alkaloids, tannins, flavonoids, polyphenols, saponins, sterols and triterpenes, glycosides, sugars.

2.5 Ultra-Violet-Visible (UV-VIS) Spectrum Analysis

A solution of 1 mg/mL in water of the decoction of *Dichrostachys cinerea* was centrifuged at 3000 rpm for 10 min and filtered through Whatmann No. 1 filter paper. The sample was then diluted 1:10 and scanned at wavelengths ranging from 280 to 600 nm using a DRAWELL UV-VIS spectrophotometer. The spectrum was recorded in triplicate.

2.6 Animal Material

The animals used are male *guinea pigs* of the *Cavia porcellus* (Cavidea) type weighing 446 ± 30 g and aged from 75 to 90 days. They come from the Pharmacopea and Traditional Medicine Institute animal facility in Sibang, Libreville (Gabon). They are fasted 12 hours before the start of the experiment.

2.7 Experimental Apparatus

The recording device consists of a 10 ml isolated organ vessel, contained in a thermostatically controlled water bath and set at a temperature of 37 ° C. The biological preparation is immersed in an oxygenated isolated organ tank containing the physiological solution of the Mac Ewen type, glucose. The contractions are picked up by an F30 HSE type 372 strain gauge and transmitted by the HUGO SACHS amplifier. Contractile activity is observed using a RIKADENKI type chart recorder.

2.8 Recording of Contractile Activity Of *tænia coli* Isolated from Guinea Pigs

The guinea pig is sacrificed by cervical dislocation according to the method described by (Price et al. 1977). Immediately, a midline laparotomy is performed on the animal. Several *tænia coli* strips are taken and are immediately stored in a physiological solution of the Mac Ewen solution (in mM: NaCl, 130; KCl, 5.6; CaCl2, 2.6; NaH₂PO₄, 0.91; NaCO₃H, 11.9;

MgCl₂, 0.24; glucose, 11) type, glucose, oxygenated (95% O2 + 5% CO2) and maintained at a temperature of 37 ° C. For mounting, a 3 mm fragment is used. A knot is made at each end of this segment to connect it to the tank and to the transducer. At the start of the experiment, the *tænia coli* fragment is subjected to a tension of 1 g and left to stand for 1 hour.

2.9 Stylus Calibration

A 1 g mass is suspended from a hook and everything is connected to the strain gauge for calibration. The movement of the recording pen allows us to determine the tension exerted by the weight. For a force of 1 g or 10 mN, the stylus moves eight (8) cm.

2.10 Statistical Analysis

The statistical analysis was carried out with the Instat software. All values in the text and illustrations are presented as mean \pm SEM, with n representing the number of different preparations. Values of p < 0.05 were considered to indicate significant differences.

3. RESULTS AND DISCUSSION

3.1 Results

3.1.1 Phytochemical screening and spectral analysis

Phytochemical study of *Dichrostachys cinerea* shows that the methanolic extract is rich in

phenol compounds (phenols compounds and flavonoids). Tannins, alkaloids, sterols and triterpenes were also found in this extract. The qualitative profile of the UV-VIS spectrum of the aqueous extract of *Dichrostachys cinerea* was analyzed at wavelengths from 280 to 600 nm. The profile shows the presence of 5 distinct peaks at 330, 350, 480, 530 and 580 with absorbances of 0.23, 0.25, 0.019, 0.017 and 0.01 respectively (Fig. 1).

3.1.2 Effect of hydro-alcoholic extract of *Dichrostachys cinerea* on the contractile activity of *tænia coli* isolated from guinea pig

The addition of increasing concentrations of Edici $(3.2x10^{-3} \text{ at } 2 \text{ mg})$ causes an increase in the force of the contractions, followed by an increase in their frequency. The high concentrations of Edici, E₃ (0.08 mg / ml) and E₄ (0.4 mg / ml) lead to an increase in basal muscle tone (Fig. 2).

3.1.3 Effects of hydro alcoholic extract of *Dichrostachys cinerea* on the contractile activity of intestinal smooth muscle isolated from *guinea pigs* in the presence of propranolol

Edici induces a concentration-response myostimulant effect on the smooth muscle of PTGP. Pre-treatment of the organ with propranolol (10^{-5} M) leads to a decrease in the contractions induced by the hydro alcoholic extract in increasing cumulative concentrations (Fig. 3).

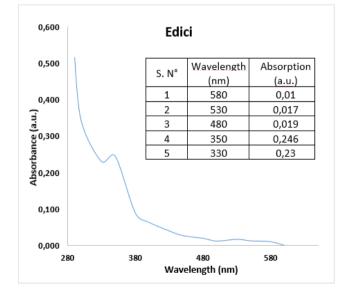


Fig. 1. Qualitative profile of the UV-VIS spectrum of the aqueous extract of Dichrostachys cinerea

Aworet et al.; Int. Res. J. Gastroent. Hepatol., vol. 8, no. 1, pp. 9-18, 2025; Article no.IRJGH.128506

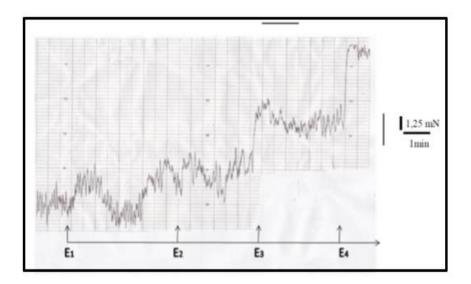


Fig. 2. Effects of the hydroalcoholic extract of *Dichrostachys cinerea* on the contractile activity of *taenia coli* isolated from *guinea pigs*

The recording shows the concentration response effect of the Edici: 3.2×10^{-3} mg / ml; 1.6×10^{-2} mg / ml; 8.10^{-2} mg / ml; 0.4 mg / ml. The arrows indicate the time of administration of the substance used.

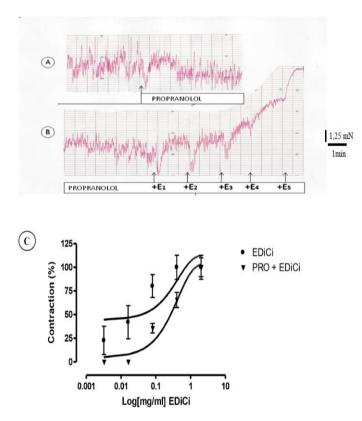


Fig. 3. Effects of hydro alcoholic extract of *Dichrostachys cinerea* on the rhythmic contractile activity of *tænia coli* isolated from guinea pigs in the presence of propranolol
A) Normal recording of the rhythmic activity of PTGP followed by impregnation of the preparation of propranolol (10⁵ M); B) Continuation of the recording with the addition of increasing concentrations of Edici (3.2x10⁻³ mg / ml;

1.6x10-² mg / ml; 8.10⁻² mg / ml; 0.4 mg / ml; 2 mg / ml). The arrows indicate the time of administration of the substance used; C) Evolution of contractions of PTGP as a function of increasing concentrations Edici with and without propranolol (n = 4, p <0.05).

3.1.4 Effects of hydro alcoholic extract of *Dichrostachys cinerea* on the contractile activity of intestinal smooth muscle isolated from guinea pigs in the presence of phentolamine

Phentolamine, α-adrenergic receptor an antagonist, is used at a concentration of 6x10-5 M has no effect on spontaneous contractions in PTGP. However, the pre-treatment with phentolamine has a weak effect on Edici used in increasing concentration (Fig. 4A). A graphic representation indicating the evolution of contractions of PTGP in the presence of increasing concentrations of Edici and with prior impregnation of phentolamine, is produced in Fia. 4B.

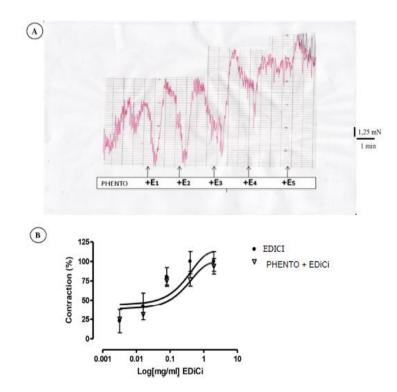
3.1.5 Effect of promethazine on spontaneous contractions of *tænia coli* isolated from guinea pig

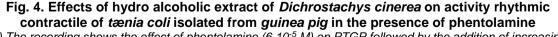
Promethazine is an antihistamine substance which inhibits H_1 receptors of the phenothiazine

family. This antihistamine has no effect on the smooth muscle of PTGP. Following the addition of increasing doses of Edici, we observed a significant reduction in the contractions of PTGP (Fig. 5).

3.2 Discussion

Dichrostachys cinerea is a small tree of the Leguminoseae family, widely used for various conditions such as against rheumatism, for its anti-viral properties, for its laxative action and its effects against asthma. Many publications report its use as a laxative without this being demonstrated. However, there are articles reporting the antidiarrheal effect of *D. cinerea* on diarrhea induced by castor oil in rats (Zumbes et al. 2015, Jayakumari et al. 2011). (Vennapoosa et al. 2013) showed that methanolic and ethyl acetate extracts of Dichrostachys cinerea have significant microbial activity (against Shigella soneii and Staphylococcus aureus). This work shows that Dichrostachys cinerea has an antidiarrheal effect because of its compounds which





A) The recording shows the effect of phentolamine (6.10^{-5} M) on PTGP followed by the addition of increasing concentrations of Edici $(3.2.x10^{-3} \text{ mg} / \text{ml}; 1.6x10^{-2} \text{ mg} / \text{ml}; 8x10^{-2} \text{ mg} / \text{ml}; 0.4 \text{ mg} / \text{ml}; 2 \text{ mg} / \text{ml}); B)$ Evolution of contractions of PTGP in the presence of concentrations increasing amounts of extract without and with prior impregnation of phentolamine (n = 4, p < 0.05)

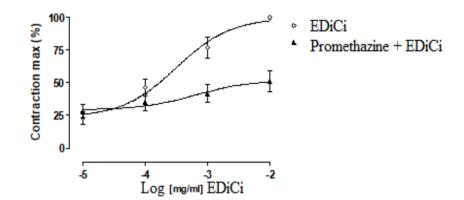


Fig. 5. Evolution of contractions of *tænia coli* isolated from *guinea pig* in the presence of concentrations increasing amounts of extract without and with prior impregnation of Promethazine

(n = 4, p < 0.05)

have an anti-microbial effect (Okwute and Adeniyi. 2024). Phytochemical investigation performed on the plant species collected in Libreville (Gabon) forest revealed the presence of bioactive compounds such as alkaloids, flavenoids, tannins, sterols and triterpenes, phenolic compounds. The UV-VIS spectrum of this plant extract presents absorption peaks at 330, 350, 480, 530 and 580. The peaks 330 and 350 nm which have been identified are characteristic of flavonoids and their derivatives which generally absorb in the 300-350 zone (Kalaichelvi and Dhivya. 2017). The peak identified at 480 nm is characteristic of tannins which absorb between 350 and 500 nm. The 530 nm peak is characteristic of terpenoids which absorb from 400 to 550 nm (Mabasa et al. 2021). Only the peak identified at 580 nm remains due to lack of reference. In view of the peaks, flavonoids and their derivatives are the majority in this extract, in fact, Aworet Samseny et al. (Aworet Samseny et al. 2020). showed that the aqueous and organic extracts of Dichrostachys cinerea are very rich in phenolic compounds. Here we evaluate the effects of Edici on the preparation of tapeworm isolated from guinea pig (PTGP). The addition of increasing doses of Edici to the PTGP leads to an increase in the force of contraction, as well as an increase in their frequency. The addition of the first dose E₁ leads to an increase in contractions of 33.33%. and up to 313.33% for the last dose E4. Our extract thus leads to an increase in contractile force on PTGP. In Fig. 1 we observe an increase in the amplitude of contraction; this is similar to that described by (Moreto et al. 1976) on the increase in colon motility following the

administration of a compound called DAN-603. To attempt to analyze the effect of our extract, a specific ß receptor antagonist, propranolol, is used. It is a non-cardiac selective antagonist because it blocks the cardiac β_1 and non-cardiac β₂ receptors (vessels, bronchi) (Bülbring and Den Hertog 1980). We observe in Fig. 3 that the addition of propranolol (10⁻⁵ M) to PTGP does not result in the suppression of contractions by Edici. We go from a contraction percentage of 13.33% when adding dose E₃ to 40% for dose E₄ and up to an increase of 160% for dose E₅. Subsequently, the effect of phentolamine, an aadrenergic blocker (Nachawati and Patel 2023), followed by the addition of increasing doses of Edici is observed on smooth muscle. The extract causes an increase in basic tone with an increase in the amplitude of contraction. We go from an increase of 29.5% for the concentration of E_1 to 75% when adding the E_3 dose. This percentage increase increases to 112.5% for the concentration of E_5 (Fig. 4A, Fig. 4B). α adrenergic blockers prevent the activation of a receptors responsible for the contraction of smooth muscle fibers (Perez 2023), while Edici always causes an increase in contractions on PTGP. The effect of our extract is comparable to that obtained by (Nene Bi et al. 2009) on the study of an aqueous extract of Bridelia ferruginea which increases the motility of taenia coli isolated from guinea pigs. In a final series of experiments. we evaluate the effect of our extract in relation to the histaminergic system and note that they are in agreement with those of (Matsumoto et al. 2009) who demonstrated an inhibition of contractions caused by histamine on guinea pig ileum by ketotifen, an H1 receptor antagonist. We know that histamine causes contractions in the guinea pig ileum (Leconte 1964). The effect of our extract is partially blocked by prometazine which is an antihistamine. On the intestinal smooth muscle of tænia coli, our extract induces a contractile activity whose mechanism seems to depend on the inhibition of antihistamine receptors. The laxative effect of our extract is due to the fact that certain compounds in our plant increase PTGP smooth muscle contractions. It has in fact been demonstrated that the contraction of smooth fibers, particularly bronchial and gastrointestinal, is achieved by G proteins which activate phospholipase C, leading to an increase in intracellular Ca2+ (Hafen and Burns 2023, Kongdang et al. 2022) showed in their literature review that among the preclinical models for studying laxative substances, the exploration method on isolated duodenum was part of the first investigation method (in vitro). This is followed by in vivo studies on rats or mice and when possible on animal models of constipation. Additional studies need to be conducted to determine the mechanism of action of our extract, as well as fractionation of the plant to evaluate the most active fractions.

4. CONCLUSION

The study mainly focuses on Dichrostachys cinerea, from the Leguminoseae family. It is a shrub that can reach up to eight meters high, with branches ending in thorns. The leaves are bipinnate, each pinnate bearing a gland. On the intestinal smooth muscle of *tænia coli*, our extract induces a major contractile activity which could explain its laxative effect. *Dichrostachys cinerea* extract increases intestinal peristalsis and accelerates transit. Which justifies its action as a purgative by populations.

DISCLAIMER (ARTIFICIAL INTELLIGENCE)

Author(s) hereby declare that NO generative AI technologies such as Large Language Models (ChatGPT, COPILOT, etc) and text-to-image generators have been used during writing or editing of this manuscript.

CONSENT

It is not applicable.

ETHICAL APPROVAL

Animals were cared for and treated according to the principles for the care and use of laboratory animals for biomedical research approved by the ethical committee (N° OO3/MESRSIT/IPHAMETRA, approval date: 08 11 2021) of Pharmacopea and Traditional Medicine Institute.

ACKNOWLEDGEMENT

The authors thank Miss Aworet Maky Tiffany Emiliana and Aworet Panzou Vianey Loïs for her help in assistance by reviewing the manuscript.

COMPETING INTERESTS

Authors have declared that no competing interests exist.

REFERENCES

- Abdulhamid, A., Argungu, A. U., Abubakar, H. M., & Zubairu, A. (2023). Phytochemical constituent, acute toxicity and analgesic activities of *Dichrostachys cinerea* leaves methanol extract. *Drug Discovery*, 17, e17dd1914.
- Agyare, C., Obiri, D. D., Boakye, Y. D., & Osafo, N. (2013). Anti-inflammatory and analgesic activities of African medicinal plants. *Medicinal Plant Research in Africa*, 725-752.
- Aisha Hussein, A. Z., Mohamed Saeed, H., & Reda Sayed, M. (2009). Phenolic compounds and biological activities of *Dichrostachys cinerea* (L.). *Medicinal and Aromatic Plant Science and Biotechnology*, 3(1), 42-49.
- Aworet Samseny, R. R. R., Mengome, L. E., & Aboughe Angone, S. (2020). Antioxidant activities of *Dichrostachys cinerea* (L.) Wight et Arn (Leguminosae): Correlations between the polyphenol level and the antioxidant activity. *Journal* of *Complementary and Alternative Medical Research, 11*(3), 1-11.
- Aworet, S. R. R., Konaté, K., Aboughe Angone, S., Koumba Madingou, N., & Yao Datte, J. (2014). *Dichrostachys cinerea* (L.) Wight et Arn (Mimosaceae): Potential on antiinflammatory activity and protection in anaphylactic in conscious guinea pig. *International Journal of Pharmacognosy and Phytochemistry*, 29(1).
- Aworet, S. R. R., Souza, A., Kpahé, F., Konaté, K., & Datté, J. Y. (2011). *Dichrostachys cinerea* (L.) Wight et Arn (Mimosaceae) hydro-alcoholic extract action on the contractility of tracheal smooth muscle

isolated from guinea-pig. *BMC Complementary and Alternative Medicine, 17*, 11-13.

- Bülbring, E., & Den Hertog, A. (1980). The action of isoprenaline on the smooth muscle of the guinea-pig Taenia coli. *The Journal of Physiology, 304*(1), 277-296.
- Chekem, L., & Wierucki, S. (2007). Extraction de l'artémisinine et synthèse de ses dérivés: Artésunate et artéméther. *Phytothérapie*, *5*, 90-95.
- Dalziel, J. M. (1937). The useful plants of West Tropical Africa. *Journal of the Royal African Society, 36*, 398-399.
- Hafen, B. B., & Burns, B. (2023). Physiology, smooth muscle. In *StatPearls* [Updated July 3, 2023]. StatPearls Publishing. Available at: https://www.ncbi.nlm.nih.gov/books/NBK52 6125/
- Harborne, J. B. (1973). *Phytochemical methods: A guide to modern techniques of plant analysis*. Chapman and Hall.
- Irie, N. G., Champy, P., Kouakou, S. G., Koffi, A., Kablan, B. J., & Leblais, V. (2011). Tracheal relaxation of five Ivorian antiasthmatic plants: Role of epithelium and K+ channels in the effect of the aqueousalcoholic extract of *Dichrostachys cinerea* root bark. *Journal of Ethnopharmacology*, 138, 432-438.
- Jayakumari, S., Srinivasa Rao, G. H., Anbu, J., & Ravichandiran, V. (2011). Antidiarrhoeal activity of *Dichrostachys cinerea*. *International Journal of Pharmacy & Pharmaceutical Sciences*, *3*, 61-63.
- Kalaichelvi, K., & Dhivya, S. M. (2017). Screening of phytoconstituents, UV-VIS Spectrum, and FTIR analysis of *Micrococca mercurialis* (L.) Benth. *International Journal of Herbal Medicine*, *5*(6), 40-44.
- Konan, A. B., Datté, J. Y., & Yapo, P. A. (2008). Nitric oxide pathway-mediated relaxant effect of aqueous sesame leaves extract (*Sesamum radiatum* Schum. & Thonn.) in the guinea-pig isolated aorta smooth muscle. *BMC Complementary and Alternative Medicine, 8*(23), 1-8.
- Kongdang, Ρ., Pruksakorn, D., & Koonrungsesomboon, N. (2022). Preclinical experimental models for assessing laxative activities of substances/products under investigation: A scoping review of the literature. American Journal of Translational Research, 14(2), 698-717.

- Kudi, C. A., & Myint, S. H. (1999). Antiviral activity of some Nigerian medicinal plant extracts. *Journal of Ethnopharmacology*, 68, 289-294.
- Lavanya, A., & Ambikapathy, V. (2016). Preliminary qualitative analysis of phytoconstituents of *Dichrostachys cinerea* L. *Journal of Pharmacognosy and Phytochemistry, 5*(3).
- Leconte, J. (1964). Désensibilisation immédiate du rat aux effets vasculaires de l'histamine. *Archives Internationales de Physiologie et de Biochimie, 72*(4), 666-674.
- Mabasa, X. E., Mathomu, L. M., Madala, N. E., Musie, E. M., & Sigidi, M. T. (2021). Molecular spectroscopic (FTIR and UV-Vis) and hyphenated chromatographic (UHPLC-qTOF-MS) analysis and in vitro bioactivities of the *Momordica balsamina* leaf extract. *Biochemistry Research International, 2021*, 2090-2247.
- Matsumoto, T., Horiuchi, M., Kamata, K., & Seyama, Y. (2009). Effects of *Bidens pilosa* L. var. radiata SCHERFF treated with enzyme on histamine-induced contraction of guinea pig ileum and on histamine release from mast cells. *Journal of Smooth Muscle Research*, *45*(2-3), 75-86.
- Mazimba, O., Tebogo, K., & Gaobotse, G. (2022). *Dichrostachys cinerea*: Ethnomedicinal uses, phytochemistry, and pharmacological activities - A review. *Natural Products Journal, 12*(3), 20-30.
- Moretó, M., Goñalons, E., Giráldez, A., & Torralba, A. (1976). Study of the laxative properties of the disodium salt of the sulfuric diester of 3,3-bis-(4hydroxyphenyl)-7-methyl-2-indolinone (DAN-603) in the rat. *European Journal of Pharmacology, 36*(1), 223-226.
- Nachawati, D., & Patel, J. B. (2023). Alphablockers. In *StatPearls* [Updated July 3, 2023]. StatPearls Publishing. Available at: https://www.ncbi.nlm.nih.gov/books/NBK55 6066/
- Nene Bi, S. A., Traore, F., Soro, T. Y., & Souza, A. (2009). Études phytochimique et pharmacologique de *Bridelia ferruginea* Benth (Euphorbiaceae) sur la motricité du Taenia coli de cobaye. *Afrique Science Revue Internationale des Sciences et Technologie, 5*(2), 305-320.
- Okwute, S. K., & Adeniyi, B. M. (2024). Phytochemical and volatile components evaluation of antimicrobial root extracts of *Dichrostachys cinerea* (sickle bush)

(Fabaceae) (L) Wight & Arn. *Dutse Journal of Pure and Applied Sciences*, *10*(3a), 316-324.

- Perez, D. M. (2023). α1-Adrenergic receptors: Insights into potential therapeutic opportunities for COVID-19, heart failure, and Alzheimer's disease. *International Journal of Molecular Sciences, 24*(4), 4188.
- Price, J. M., Patitucci, P., & Fung, Y. C. (1977). Mechanical properties of Taenia coli smooth muscle in spontaneous contraction. *American Journal of Physiology, 233*(1), 47-55.
- Rubegeta, E., Makolo, F., Kamatou, G., Enslin, G., Chaudhary, S., Sandasi, M., Cunningham, A. B., & Viljoen, A. (2023). The African cherry: A review of the botany, traditional uses, phytochemistry, and biological activities of *Prunus africana* (Hook.f.) Kalkman. *Journal of Ethnopharmacology*, 6(305), 116004.
- Subramaniam, S., & Jaganathan, D. (2021). A comprehensive review on *Dichrostachys*

cinerea. Journal of University of Shanghai for Science and Technology, 23(9).

- The Wealth of India, Raw materials. (1952). C.S.IR, 56(3).
- Vennapoosa, S., Sandeep, D., Sumathi, K., & Senthil Kumar, N. (2013). Phytochemical and antimicrobial evaluation of *Dichrostachys cinerea*. *International Research Journal of Pharmacy, 4*(1), 106-111.
- Walker, A., & Sillans, R. (1995). Les Plantes utiles du Gabon (p. 241).
- World Health Assembly. (2023). Prolongation de la Stratégie de l'OMS pour la médecine traditionnelle 2014-2023 jusqu'en 2025; Point 22.3 de l'ordre du jour, 30 mai.
- Zumbes, H. J., Mawak, J. D., Babalola, O. B., Chinyelu, C., Ekpiwre, D. V., Gokir, J. D., & Dabo, A. D. (2015). Antibacterial and antidiarrhoeal activities of *Dichrostachys cinerea* against some enteric pathogens. *International Journal of Scientific Research, 4*(11), 412-415.

Disclaimer/Publisher's Note: The statements, opinions and data contained in all publications are solely those of the individual author(s) and contributor(s) and not of the publisher and/or the editor(s). This publisher and/or the editor(s) disclaim responsibility for any injury to people or property resulting from any ideas, methods, instructions or products referred to in the content.

© Copyright (2025): Author(s). The licensee is the journal publisher. This is an Open Access article distributed under the terms of the Creative Commons Attribution License (http://creativecommons.org/licenses/by/4.0), which permits unrestricted use, distribution, and reproduction in any medium, provided the original work is properly cited.

Peer-review history: The peer review history for this paper can be accessed here: https://www.sdiarticle5.com/review-history/128506