

International Journal of Environment and Climate Change

Volume 14, Issue 11, Page 161-173, 2024; Article no.IJECC.125356 ISSN: 2581-8627 (Past name: British Journal of Environment & Climate Change, Past ISSN: 2231–4784)

# Biological Characterization of Geo-Referenced Soil Samples from Major Rice-Growing Tracts of Southern Kerala

## Kamali. B <sup>a++</sup>, B. Aparna <sup>b#\*</sup>, Rani B <sup>a†</sup>, Biju Joseph <sup>a‡</sup>, Mini V <sup>c^</sup> and Usha C Thomas <sup>d#</sup>

 <sup>a</sup> Department of Soil Science and Agricultural Chemistry, College of Agriculture, Vellayani, Thiruvanthapuram, Kerala, India.
<sup>b</sup> Department of Soil Science and Agricultural Chemistry, College of Agriculture, Ambalayaval, Wayand, Kerala, India.

<sup>c</sup> Department of Soil Science and Agricultural Chemistry, ORARS Kayamkulam, Kerala, India. <sup>d</sup> Department of Agronomy, College of Agriculture, Vellayani, Thiruvanthapuram, Kerala, India.

#### Authors' contributions

This work was carried out in collaboration among all authors. All authors read and approved the final manuscript.

#### Article Information

DOI: https://doi.org/10.9734/ijecc/2024/v14i114536

#### **Open Peer Review History:**

This journal follows the Advanced Open Peer Review policy. Identity of the Reviewers, Editor(s) and additional Reviewers, peer review comments, different versions of the manuscript, comments of the editors, etc are available here: https://www.sdiarticle5.com/review-history/125356

> Received: 14/08/2024 Accepted: 18/10/2024 Published: 23/10/2024

**Original Research Article** 

++ PhD Scholar;

*Cite as: B, Kamali., B. Aparna, Rani B, Biju Joseph, Mini V, and Usha C Thomas.* 2024. "Biological Characterization of Geo-Referenced Soil Samples from Major Rice-Growing Tracts of Southern Kerala". International Journal of Environment and Climate Change 14 (11):161-73. https://doi.org/10.9734/ijecc/2024/v14i114536.

<sup>#</sup> Professor;

<sup>&</sup>lt;sup>†</sup> Professor and Head;

<sup>&</sup>lt;sup>‡</sup> Associate Professor;

<sup>^</sup> Assistant Professor and Head;

<sup>\*</sup>Corresponding author: E-mail: aparna.b@kau.in;

#### ABSTRACT

A survey was conducted from January to March 2023 to assess the soil biological fertility index across five agro-ecological units in the rice-growing belts of Southern Kerala. These units included Onattukara sandy loam (AEU 3), Kari soil (AEU 4), Pokkali soil (AEU 5), Southern laterites (AEU 8), and Midland laterites (AEU 9). The study was carried out in the College of Agriculture, Vellayani Thiruvananthapuram. The survey aimed to assess microbial activity and organic carbon content, thereby enhancing our understanding of the biological fertility across these diverse soil types. Twenty geo-referenced surface soil samples @ 0-15 cm were collected in every AEU by prescribed method. The collected samples were subjected to the characterization of soil biological properties such as dehydrogenase activity, organic carbon, microbial biomass C, microbial biomass N and soil respiratory rate following the standard protocol. The findings showed that organic carbon in AEU 5 with the highest mean value (3.03 %), followed by AEU 4 (2.19 %), AEU 9 (2.01 %), AEU 8 (1.01 %), and AEU 3 (0.56 %). Dehydrogenase activity was highest in AEU 5 (682.54  $\mu$ g TPF g<sup>-1</sup> hr<sup>-1</sup>), followed by AEU 4, AEU 9, and AEU 8, and lowest in AEU 3 (76,71 up TPF g<sup>-1</sup> hr<sup>-1</sup>), AEU 5 exhibited the highest microbial biomass carbon and microbial biomass nitrogen activities, while AEU 8 showed the lowest. Soil respiration was highest in AEU 5 and lowest in AEU 3. Based on these soil microbiological indicators, soils were classified into three categories; low, medium, and high fertility. The Biological Fertility Index (BFI) scores indicated favorable conditions in AEU 4 and 5, moderate in AEU 9, and low in AEU 3 and 8. By establishing a comprehensive understanding of soil biological fertility across various agro-ecological units, the research aims to contribute to improved soil health and crop productivity in the region.

Keywords: Agroecological units; soil biological properties biological fertility index; rice; wetland soils.

#### **1. INTRODUCTION**

Soil biological characteristics reflect both the direct and indirect impact of the organisms residing within a specific soil. These biological processes involve the cycling of carbon and nutrients, biotic interactions contributing to soil formation. microbial abundance. enzvme functions, as well as microbial biomass of C. N. and S (Azcón-Aguilar et al. 2015). Among the array of enzymes present in soil environments, dehydrogenase holds significant importance as serve as an index of overall microbial activity within the soil. Their significance lies in the fact that they are intracellular and present in all living microbial cells (Moeskops et al. 2010; Yuan et al.2012; Zhao et al. 2010). Furthermore, their function is closely associated with microbial oxidoreduction processes. Soil organic matter (OM), is regarded as a key indicator of soil quality due to its role as a reservoir and contributor of nutrients that can improve soil physical and chemical attributes, while also stimulating biological processes (Salazar et al. 2011; Joseph, 2014). Remarkably, it's not solely the quantity of OM in the soil that holds significance, but primarily its guality, as OM influences the provision of energy for microbial proliferation and the production of enzymes. Manral et al (2023) revealed that the microbial

biomass within soil significantly influences soil processes like nitrogen mineralization and serves as a bio-indicator of current climatic shifts. Soil microorganism activity in organic matter decomposition governs the mineralization and immobilization of nutrients, influencing nutrient availability in soil crucial for plant growth (Bhupenchandra et al. 2020). Soil microbial biomass functioning as a reservoir and consumer of accessible nutrients. holds significant importance in the transformation of nutrients within the soil. Alterations in microbial biomass have the potential to impact the turnover of soil organic matter. Consequently, soil microbial activity directly influences the stability and fertility of soil. The assessment of microbial biomass serves as a valuable tool for evaluating soil guality (Francaviglia et al., 2017). Soil respiration quantifies the CO<sub>2</sub> emitted by soil, indicating the collective CO<sub>2</sub> release from various living organisms such as bacteria, fungi, earthworms, protists, roots, and more. These measurements serve in carbon balance calculations and serve as an index for soil health (Gao et al. 2020). At the global scale, soil fertility is emerging as a significant concern because changing climatic conditions are leading to declines in soil properties attributed to alterations in soil biota, both fauna encompassing and flora (Gurjar et al. 2017). Kerala state delineated into

twenty-three agroecological units has been established considering climate, topography, and soil characteristics. Each AEU corresponds to specific soil and climatic conditions. Therefore, the present study is envisaged to investigate the biological properties of various agroecological units and thematic maps were generated highlighting the biological fertility index of wetland soils of Southern Kerala. To evaluate the spatial distribution of soil biological fertility across different agro-ecological units (AEUs) in Southern Kerala, identifying areas of high and low fertility. This provides valuable insights into the biological fertility index of soils in Southern Kerala, which is crucial for understanding soil health and sustainable agricultural practices in the region. By employing comprehensive parameters such as dehydrogenase activity, microbial biomass carbon. and organic carbon content, the study presents a robust quality. framework for assessing soil potentially influencing future research and policy decisions.

#### 2. MATERIALS AND METHODS

Initially, a survey was conducted in the five agroecological units of rice-growing regions in Southern Kerala by the College of Agriculture, Vellayani, Thiruvananthapuram, during the period from January to March 2023. The aim of this survey was to assess soil biological fertility and related factors across these zones viz., Onattukara sandy loam (AEU 3), - ORARS, pathiyoor. cheppadand, Thattarambalam is located in the kayamkulam municipality of Alappuzha district, Kari soil (AEU 4), Pokkali soil (AEU 5)- Kumbalangal, pallurthy, Kalluchira and Kuzhuppilly of Ernakulam district, Southern laterites (AEU 8)- Vellayani, Chenkal, and Kalliyoor of Thiruvanthapuram district and Midland laterites (AEU 9)-Chenapara, Kariakoam, Kuttikonam and Vettikavala. Wetland soil samples were collected @ 0-15 cm as per the standard procedure. The biological properties includina dehydrogenase activity, organic carbon, microbial biomass carbon, microbial biomass N, and soil respiratory rate were estimated. The method for measuring dehydrogenase activity, as outlined by Casida et al (1964), involved the utilization of 3% 2, 3, 5triphenyl tetrazolium chloride (TTC). The concentration of dehydrogenase present in the sample was determined by creating a standard graph employing triphenylformazon (TPF) as a reference. The enzyme activity was then

quantified as micrograms of TPF released per gram of soil per hour. The soil organic carbon was analyzed by the protocol stated by Walkley et al. (1934). The microbial biomass carbon was by determined the fumigation-incubation technique described by Jenkinson and Ladd (1981) and is expressed as µg per gram of soil. Brookes et al. (1985) outlined the protocol used by estimating soil microbial biomass nitrogen by chloroform fumigation and indicated as µg of nitrogen per gram of soil. Anderson (Anderson et al., 1982) outlined the method for determining soil respiration activity. The respiratory activity of the soil samples was determined by collecting and quantifying the CO<sub>2</sub> evolved from quantity of incubated soil fixed а in standard alkali. According to Brookes (1995), soils were classified into three categories viz. low, medium, and high based on indicators of soil biological properties. The biological fertility index was determined by the score assigned to the biological fertilitv index. Thematic maps, illustrating the soil of five agro-ecological units, were produced using ArcGIS software.

#### 3. GENERATION OF MAPS USING GEOGRAPHIC INFORMATION SYSTEMS

Using Geographic Information Systems (GIS), a geo-referenced thematic map of the biological fertility index for five agroecological units (AEUs) was created in ArcGIS. The map illustrates the spatial distribution of the relative biological fertility index across wetland soils in various AEUs of southern Kerala were presented in Fig. 1.

#### 4. RESULTS AND DISCUSSION

#### 4.1 Organic Carbon

Soil samples were collected from 20 locations in different Agricultural Ecological Units (AEUs). The highest mean value of organic carbon was recorded in AEU 5 (3.03 %), followed by AEU 4 (2.19 %), AEU 9 (2.01%), AEU 8 (1.01 %), and AEU 3 (0.60 %). Organic carbon content ranged from 0.21 to 0.98 in AEU 3 indicating that low to medium organic carbon, 1.00 to 3.14 in AEU 4 was medium to high organic carbon content, 1.00 to 6.22 in AEU 5 showed medium to high organic carbon content, 9, the organic carbon content was from medium to high range, and 0.47 to 1.86 in AEU 8 it was varied

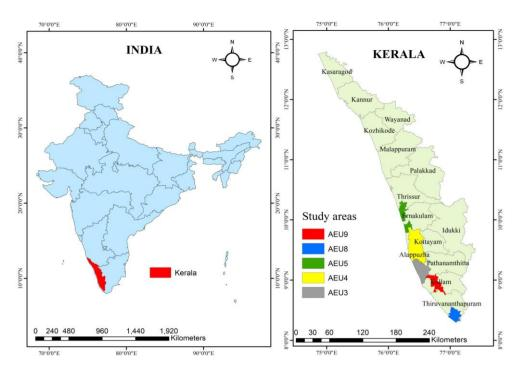
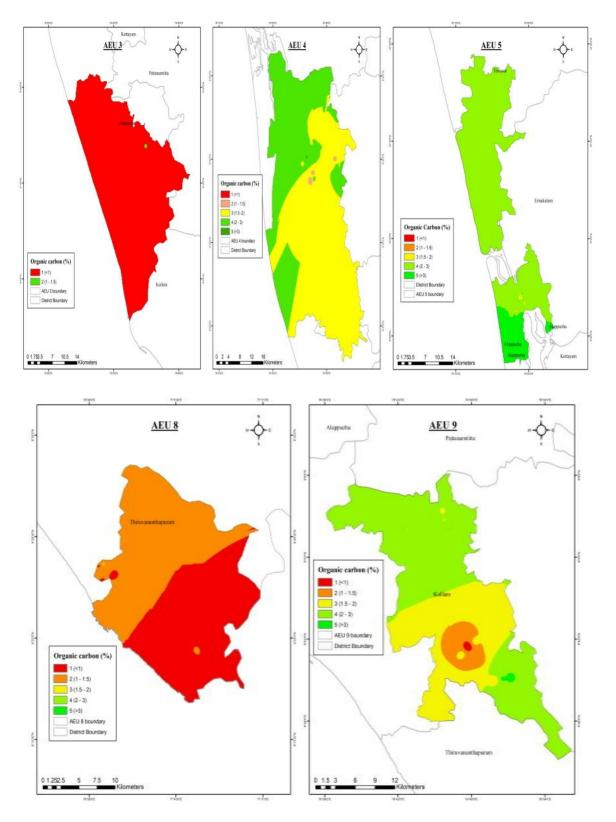


Fig. 1. Location map of study area different AEUs

from low to medium organic carbon content Fig. 2. The low organic carbon content in AEU 3 is attributed to its lateritic soil type and sandy texture. High temperatures and heavy rainfall in this region accelerate the decomposition of organic matter, thereby reducing organic carbon content. Conversely, AEU 4 predominantly features high organic carbon content (>1.5%), largely due to the abundance of partially decomposed fossil woods and roots at various stages of decomposition. The high organic carbon status is also due to the slow decomposition rate of large amounts of flooded organic matter under anaerobic conditions (Unnikrishnan and Sankar, 2021). AEU 5, characterized by Pokkali soils, is known for its high fertility and acid saline conditions, along with high organic carbon content. This is likely due to the presence of partially decomposed roots and other organic materials (Beena et al., 2017). In AEU 9, the accumulation of organic matter is attributed to leaf litter, plant residues, and root biomass, which enrich the soil. The slow decomposition rates in anaerobic conditions further contribute to the high organic matter levels. AEU 8 has medium organic carbon content, with a moderate quantity of dry matter and a range of major and minor nutrients being added to the soil (Aparna et al., 2023; Sheeba et al., 2019).

#### 4.2 Dehydrogenase

Dehydrogenase plays a key role in the biological oxidation of soil organic matter, and its activity is used as an indicator of microbial activity in the soil. The range of dehydrogenase activity was 290.94 to 991.56 in AEU 5 with the highest mean value were (682.54 µg TPF g<sup>-1</sup> hr<sup>-1</sup>) followed by a range 121.89 to 888.68 in AEU 4 with a mean value of (593.01 µg TPF g<sup>-1</sup> hr<sup>-1</sup>), 177.85 to 355.48 in AEU 9 with mean value (242.93 µg TPF g<sup>-1</sup> hr<sup>-1</sup>), 38.75 to 155.25 in AEU 3 with the mean value (95.08 µg TPF g<sup>-1</sup> hr<sup>-1</sup>) and the lowest activity was AEU 8 with mean value (76.74 µg TPF g<sup>-1</sup> hr<sup>-1</sup>) Fig. 3. Unnikrishnan and Sankar (2021) reported that dehydrogenase activity is highly correlated with the organic carbon content in soil. Higher levels of organic matter can provide enough substrate to support greater microbial biomass, which in turn leads to increased enzyme production (Yuan et al. 2012). Zhang et al (2023) found that variations in microbial community composition can significantly influence soil enzyme activities, including dehydrogenase, thereby affecting organic matter decomposition and nutrient cycling. This highlights the need to consider diversity microbial and enzyme activity measurements for a more comprehensive understanding of soil health.



Kamali et al.; Int. J. Environ. Clim. Change, vol. 14, no. 11, pp. 161-173, 2024; Article no.IJECC.125356

Fig. 2. Spatial distribution of soil organic carbon of AEU 3, 4, 5, 8 and 9.

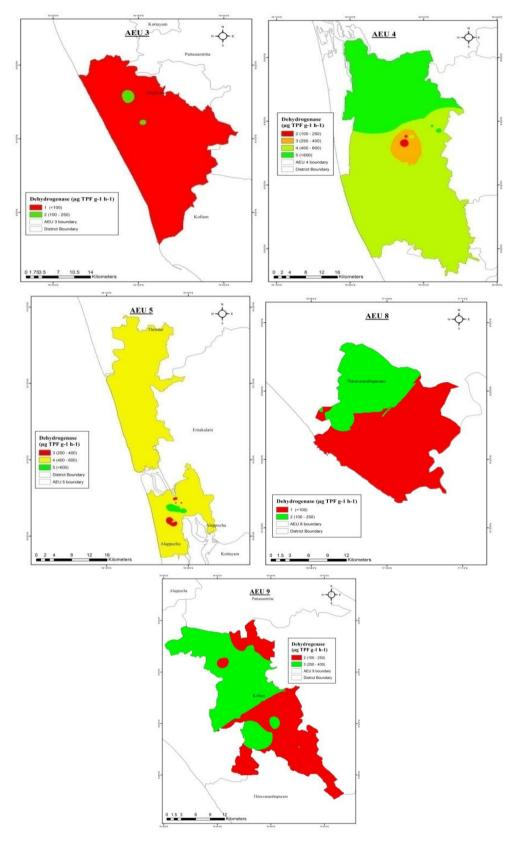


Fig. 3. Spatial distribution of soil dehydrogenase activity of AEU 3, 4, 5, 8 and 9

#### 4.3 Microbial Biomass Carbon

The mean value of microbial biomass carbon (MBC) was highest in AEU 5 (628.57µg g<sup>-1</sup>of soil), followed by AEU 4 (429.49  $\mu$ g g<sup>-1</sup>of soil), AEU 9 (435.79 µg g<sup>-1</sup>of soil), AEU 3 (208.66 µg g<sup>-1</sup>of soil), and lowest in AEU 8 (163.65µg g<sup>-1</sup>of soil). The MBC values ranged from 102.54 to 280.26 in AEU 3, 255.25 to 699.15 in AEU 4, 251.36 to 976.38 in AEU 5, 103.14 to 675.28 in AEU 9, and 33.16 to 384.49 in AEU 8 Table 1. Joseph (2014) reported that microbial biomass carbon in Pokkali soil varied from 50.12 mg kg<sup>-1</sup> to 658.52 mg kg<sup>-1</sup>.Soil microbial biomass is highly sensitive to even slight changes in the organic matter content, which directly serves as an energy source. There is a positive correlation between organic carbon and microbial biomass carbon (Haripal and Sahoo, 2014). Liao et al (2024) found that MBC increases with organic inputs, especially in soils under agricultural use. Sahoo et al (2019) confirmed that organic improve microbial biomass, amendments enhancing long-term soil productivity and resilience.

#### 4.4 Microbial Biomass Nitrogen

The microbial biomass nitrogen was found to be highest mean value at AEU 5 (197.30µg g<sup>-1</sup>of soil) and varied from 116.24 to 330.04 followed by AEU 9 (160.50µg g<sup>-1</sup>of soil) and the range from 57.36 to 270.11, AEU 4 (146.07µg g<sup>-1</sup>of soil) varied from 79.61 to 236.08, AEU 3 (87.30 µg g <sup>1</sup>of soil) from 48.24 to 175.65 and lowest MBN was noticed in AEU 8 (57.17µg g<sup>-1</sup>of soil) varied from 35.58 to 89.22 Table1. These results align with recent studies showing that factors like nitrogen addition and organic carbon content significantly affect microbial biomass nitrogen, which is crucial for soil fertility and plant productivity (Yuan et al. 2012). This variability in microbial biomass nitrogen values guide specific soil management practices to enhance fertility in less productive zones like AEU 8. Introducing specific soil management practices will significantly improve fertility in zones like AEU 8. adjusting inputs By such as organic amendments, nitrogen sources, and microbial inoculants, it is possible to enhance microbial biomass and nutrient cycling, enhancing soil health and productivity.

#### 4.5 Soil Respiration

Soil respiration, which refers to the CO<sub>2</sub> produced by the biological activity of soil organisms, is a significant component of the global carbon cycle (Phillips et al., 2015). The highest mean value of soil respiration was observed in AEU 5 (7.76 mg g<sup>-1</sup> of soil), with a range from 5.28 to 11.01. This was followed by AEU 4 (4.81 mg g<sup>-1</sup> of soil) with a range from 2.88 to 6.78, AEU 9 (3.51 mg g<sup>-1</sup> of soil) ranging from 1.87 to 5.71, AEU 3 (1.14 mg g<sup>-1</sup> of soil) ranging from 0.14 to 2.26, and the lowest was recorded in AEU 8 (1.61 mg g<sup>-1</sup> of soil) with a range from 1.06 to 2.78. Soil respiration rates typically increase with ambient temperature, as higher temperatures accelerate carbon cycling processes (Tang et al. 2019). The higher soil respiration rates in AEU 5 can be attributed to potentially warmer temperatures and sufficient moisture, providing a favorable environment for microbial growth and activity. Conversely, the lower rates in AEUs 3 and 8 may reflect suboptimal conditions, possibly linked to soil compaction, nutrient deficiencies, inadequate organic matter. These or results were supported by the findings (Liu et al. (2023).

#### **5. BIOLOGICAL FERTILITY INDEX**

The Biological Fertility Index (BFI) is a metric used to evaluate the potential fertility of soil. It takes into account various biological factors that contribute to soil fertility, including the presence and activity of soil microorganisms, organic matter content, and the soil's ability to support plant growth (Casida et al. 1964). The Biological Fertility Index (BFI) is an evaluation system that measures soil health and fertility by considering several key parameters: soil organic carbon, soil respiration, dehydrogenase, soil microbial biomass carbon and soil microbial biomass nitrogen. Each parameter is divided into five intervals, with each interval assigned a score from 1 to 5. These scores are based on findings from previous research (Brookes et al., 1995; Vance et al. 1987). The overall biological fertility is determined by summing the scores of all parameters, which then classifies the soil into different levels of biological fertility, as illustrated in Tables 2 and 3.

	OC (%)	Range	Dehydrogenase (µgTPF g⁻¹ hr⁻¹)	Range	Microbial biomass carbon (µg g <sup>-</sup> <sup>1</sup> of soil)	Range	Microbial biomass nitrogen (µg g <sup>-1</sup> of soil)	Range	Soil respiratio n (mg g <sup>-1</sup> of soil)	Range
AEU 3	0.56	0.21 to 0.98	76.74	38.75 to 155.25	208.66	102.54 to 280.26	87.30	48.24 to 175.65	1.14	0.14 to 2.26
AEU 4	2.19	1.00 to 3.14	593.01	121.89 to 888.68	429.49	255.25 to 699.15	146.07	79.61 to 236.08	4.81	2.88 to 6.78
AEU 5	3.03	1.86 to 6.22	682.54	290.94 to 991.56	628.57	251.36 to 976.38	197.30	116.24 to 330.04	7.76	5.28 to 11.01
AEU 8	1.01	0.47 to 1.86	95.08	44.25to 157.26	163.65	33.16 to 384.49	57.17	35.58 to 89.22	1.61	1.06 to 2.78
AEU 9	2.01	0.52 to 3.38	242.93	177.85 to 355.48	435.79	103.14 to 675.28	160.50	57.36to 270.11	3.51	1.87 to 5.71

### Table 1. Mean value of microbiological parameters in various agroecological units

Based on the Biological Fertility Index (BFI) scores, the selected agroecological zones (AEUs) in the study were classified as follows: AEU 3 had a BFI score of 10, placing it in the Low BFI class. AEU 4 had a BFI score of 19, classifying it as Good biological fertility. AEU 5 had a BFI score of 21, indicating Very Good biological fertility. AEU 8, with a BFI score of 8, was categorized as Low. AEU 9, with a BFI score of 17, placed into the Medium fertility class Fig. 4 and Fig. 5. The highest BFI scores were attributed to the high organic matter content and microbial activity in the soil.

The study on the biological characterization of geo-referenced soil samples from Southern

Kerala provides crucial insights into the soil microbiological health across various agroecological units (AEUs) in a rice-growing parameters reaion. Βv measuring like dehydrogenase activity, organic carbon content, microbial biomass, and soil respiration, the research offers a detailed understanding of soil fertility. Notably, AEU 5 (Pokkali soil) exhibited the highest biological fertility, followed by AEU 4 (Kari soil), underscoring the significance of organic carbon and microbial activities in enhancing soil productivity. These findings are essential for improving rice cultivation practices and tailoring soil management strategies specific to each AEU, aiming to sustain productivity in ecologically varied zones (Olivares et al. 2017).

Parameter		Scores			
	1	2	3	4	5
Organic carbon	<1.0	>1.0 to <1.5	>1.5 to >2.0	>2.0 to <3.0	>3.0
Dehydrogenase	<100	>100 to <250	>250 to <400	>400 to <600	>600
Microbial biomass carbon	<100	>100 to <200	>200 to <300	>300 to <400	>400
Microbial biomass nitrogen	<50	>50 to <100	>100 to <150	>150 to <200	>200
Soil respiration	<5	>5 to <10	>10 to <15	>15 to <20	>20

Table 3. Categories of Biological Fertility Index

Biological fertility class	Low	Medium	Good	Very good
Biological fertility scores	5-12	13-18	19-25	>25

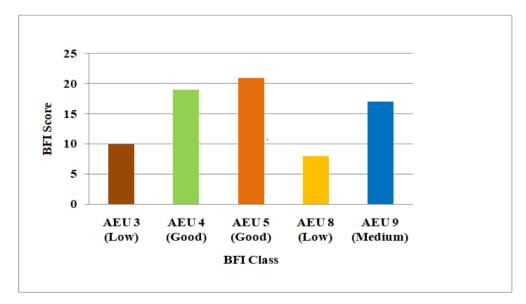
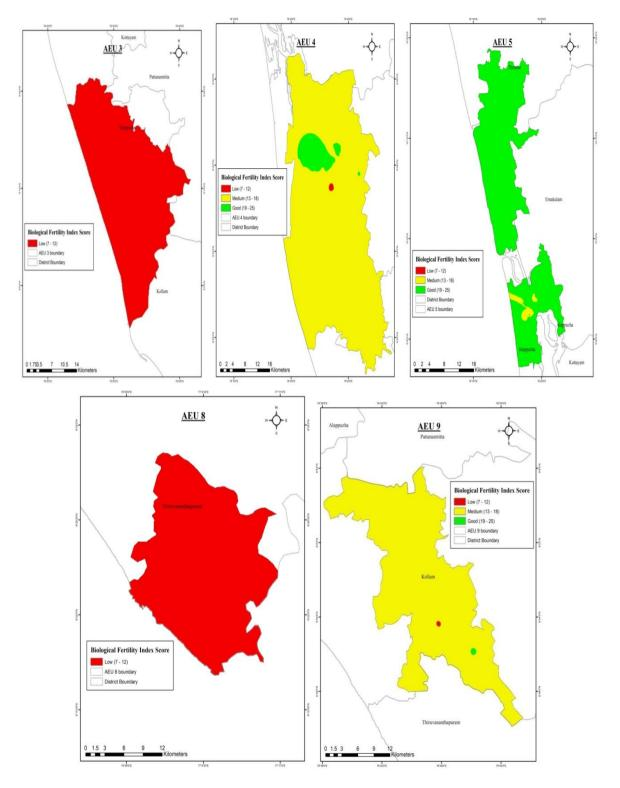
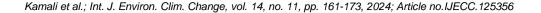


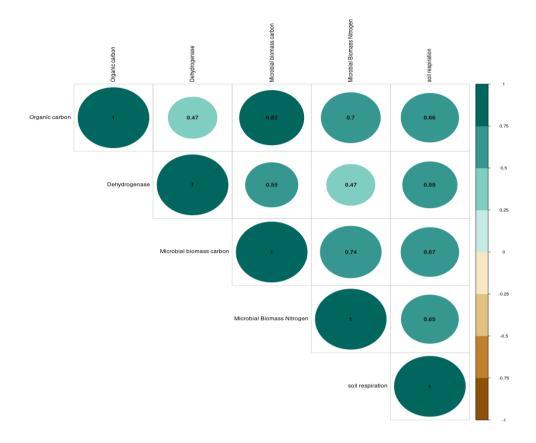
Fig. 4. Biological fertility index (BFI) scores and classifications for various agro-ecological units



Kamali et al.; Int. J. Environ. Clim. Change, vol. 14, no. 11, pp. 161-173, 2024; Article no.IJECC.125356

Fig. 5. Spatial distribution of soil dehydrogenase of AEU 3, 4, 5, 8 and 9





#### Fig. 6. Pearson correlation correlogram of various microbiological parameters across Agro-Ecological Units

#### 6. CORRELATION ANALYSIS

Pearson correlation analysis across Agroecological units shows a strong positive correlation between dehydrogenase activity, microbial biomass carbon, microbial biomass nitrogen, and soil respiration with organic carbon content. As organic carbon increases, these parameters microbiological also rise. emphasizing its role in soil health and microbial positive activity. Blue circles represent correlations, brown circles indicate negative ones, and circle size reflects correlation strength (r), with significant correlations at  $(p \le 0.5)$ . Fig. 6.

#### 7. CONCLUSION

The present study concluded that Agroecological Zones AEU 5 was the highest biological fertility index, followed by AEU 4, AEU 9, AEU 3, and AEU 8. Soil biological properties can be improved through various practices that enhance the activity and diversity of soil microorganisms, promote healthy plant growth, and maintain soil structure. Some of the effective strategies like using organic amendments like manure application, crop management practices like crop rotation, and cover cropping, nutrient management like balanced fertilization, green manuring, etc.

#### **DISCLAIMER (ARTIFICIAL INTELLIGENCE)**

Author(s) hereby declare that NO generative AI technologies such as Large Language Models (ChatGPT, COPILOT, etc.) and text-to-image generators have been used during the writing or editing of this manuscript.

#### **COMPETING INTERESTS**

Authors have declared that no competing interests exist.

#### REFERENCES

Anderson, J. P. (1982). Soil respiration. In Methods of soil analysis: Part 2 chemical and microbiological properties. 9,831-871. Aparna, R. A., Rajasree, G., Pillai, P. S., Isaac, S. R., Stephen, R., Aparna, B., & Gopinath, P. P. (2023). Assessment of nutrient status in the cassava growing tracts of southern laterites (Agro Ecological Unit 8), Kerala, India. *International Journal* of Environment and Climate Change, 13(11), 3356-3361. Available:https://doi.org/10.20546/ijcmas.2

017.612.224

- Azcón-Aguilar, C., & Barea, J. M. (2015). Nutrient cycling in the mycorrhizosphere. *Journal of Soil Science and Plant Nutrition*, 15(2), 372-396.
- Beena, S., George, T. K., & Ashique Binitha, N. K. (2017). Assessment of microbial properties of *Pokkali* soil in Kerala, India. *International Journal of Current Microbiology and Applied Sciences*, 6(12), 1964-1967.
- Bhupenchandra, I., Devi, S. H., Basumatary, A., Dutta, S., Singh, L. K., Kalita, P., Bora, S. S., Devi, S., Saikia, A., Sharma, P., & Bhagowati, S. (2020). Biostimulants: Potential and prospects in agriculture. *International Research Journal* of Pure and Applied Chemistry, 21(14), 20-35.
- Brookes, P. C. (1995). The use of microbial parameters in monitoring soil pollution by heavy metals. *Biology and Fertility of Soils*, 19, 269-279.
- Brookes, P. C., Landman, A., Pruden, G., & Jenkinson, D. S. (1985). Chloroform fumigation and the release of soil nitrogen: A rapid direct extraction method to measure microbial biomass nitrogen in soil. Soil Biology and Biochemistry, 17(6), 837-842.
- Casida, L. E., Klein, D. A., & Santoro, T. (1964). Soil dehydrogenase activity. *Soil Science*, 98(6), 371-376.
- Francaviglia, R., Renzi, G., Ledda, L., & Benedetti, A. (2017). Organic carbon pools and soil biological fertility are affected by land use intensity in Mediterranean ecosystems of Sardinia, Italy. *Science of the Total Environment*, 599, 789-796.
- Gao, Y., Li, M., Xue, J., & Liu, Y. (2020). Evaluation of effectiveness of China's carbon emissions trading scheme in carbon mitigation. *Energy Economics*, 90, 104872.
- Gurjar, G., Swami, S., Telkar, S., Meena, N., Kant, K., & Kumar, R. (2017). Soil biological properties and their importance

in agricultural production. *Biomolecule Reports*, 4.

- Jenkinson, D. S., & Ladd, J. N. (1981). Microbial biomass in soil: Measurement and turnover. *Soil Biochemistry*, 5(1), 415-471.
- Joseph, C. (2014). Assessment of soil quality of acid saline Pokkali soils under different land uses (*M. Sc. thesis*). Kerala Agricultural University, Thrissur. 101
- Haripal K, Sahoo S. (2014). Microbial biomass Carbon, nitrogen, and phosphorus dynamics along a chronosequence of abandoned tropical agroecosystems. Int. J. Curr. Microbiol. App. Sci.;3(9):956-70.
- Liao, S., Nie, X., Liao, W., Liu, Y., Zeng, A., & Li, Z. (2024). Contribution and control of microbial necromass carbon in wetland soils. *Aquatic Sciences*, 86(3), 81.
- Liu, Y., Men, M., Peng, Z., Chen, H. Y., Yang, Y., & Peng, Y. (2023). Spatially explicit estimate of nitrogen effects on soil respiration across the globe. *Global Change Biology*, 29(13), 3591-3600.
- Manral, V., Bargali, K., Bargali, S. S., Karki, H., & Chaturvedi, R. K. (2023). Seasonal dynamics of soil microbial biomass C, N, and P along an altitudinal gradient in central Himalaya, India. *Sustainability*, 15(2), 1651.
- Moeskops, B., Buchan, D., Sleutel, S., Herawaty, L., Husen, E., Saraswati, R., Setyorini, D., & De Neve, S. (2010). Soil microbial communities and activities under intensive organic and conventional vegetable farming in West Java, Indonesia. *Applied Soil Ecology*, 45(2), 112-120.
- Olivares, B. O., Lobo, D., Cortez, A., Rodriguez, M. F., & Rey, J. C. (2017). Socio-economic characteristics and methods of agricultural production of indigenous community Kashaama, Anzoategui, Venezuela.
- Phillips, C. L., McFarlane, K. J., LaFranchi, B., Desai, A. R., Miller, J. B., & Lehman, S. J. (2015). Observations of 14CO2 in ecosystem respiration from a temperate deciduous forest in Northern Wisconsin. *Journal of Geophysical Research: Biogeosciences*, 120(4), 600-616.
- Sahoo, U. K., Singh, S. L., Gogoi, A., Kenye, A., & Sahoo, S. S. (2019). Active and passive soil organic carbon pools as affected by different land use types in Mizoram, Northeast India. *PLOS ONE*, 14(7), e0219969.
- Salazar, S., Sánchez, L. E., Alvarez, J., Valverde, A., Galindo, P., Igual, J. M.,

Peix, A., & Santa-Regina, I. (2011). Correlation among soil enzyme activities under different forest system management practices. *Ecological Engineering*, 37(8), 1123-1131.

- Sheeba, S. S., Pillai, P. S., & Mini, V. (2019). Assessment and rating of available nutrient status of rice soil in the southern laterites (AEU 8) of Kerala. Journal of Pharmacognosy and Phytochemistry, 8(2S), 269-272.
- Tang, J., Bradford, M. A., Carey, J., Crowther, T. W., Machmuller, M. B., Mohan, J. E., & Todd-Brown, K. (2019). Temperature sensitivity of soil carbon: Ecosystem consequences of soil warming. *Ecosystem Consequences of Soil Warming*, 175-208.
- Unnikrishnan, R., Sankar, J. (2021). Electrochemical and biological characterization of *Kari* soil and *Kole* land.
- Vance, E. D., Brookes, P. C., & Jenkinson, D. S. (1987). An extraction method for measuring soil microbial biomass C. Soil Biology and Biochemistry, 19(6), 703-707.

- Walkley, A., & Black, I. A. (1934). An examination of the Degtjareff method for determining soil organic matter, and a proposed modification of the chromic acid titration method. *Soil Science*, 37(1), 29-38.
- Yuan, B., Cheng, B & Yue, D. (2012). Soil microbial and enzymatic activities across a chronosequence of Chinese pine plantation development on the Loess Plateau of China.
- Zhang, H., Luo, G., Wang, Y., Fei, J., Xiangmin, R., Peng, J., Tian, C., & Zhang, Y. (2023). Crop rotation-driven change in physicochemical properties regulates microbial diversity, dominant components, and community complexity in paddy soils. *Agriculture, Ecosystems & Environment*, 343, 108278.
- Zhao, B., Chen, J., Zhang, J., & Qin, S. (2010). Soil microbial biomass and activity response to repeated drying-rewetting cycles along a soil fertility gradient modified by long-term fertilization management practices. *Geoderma*, 160(2), 218-224.

**Disclaimer/Publisher's Note:** The statements, opinions and data contained in all publications are solely those of the individual author(s) and contributor(s) and not of the publisher and/or the editor(s). This publisher and/or the editor(s) disclaim responsibility for any injury to people or property resulting from any ideas, methods, instructions or products referred to in the content.

© Copyright (2024): Author(s). The licensee is the journal publisher. This is an Open Access article distributed under the terms of the Creative Commons Attribution License (http://creativecommons.org/licenses/by/4.0), which permits unrestricted use, distribution, and reproduction in any medium, provided the original work is properly cited.

Peer-review history: The peer review history for this paper can be accessed here: https://www.sdiarticle5.com/review-history/125356